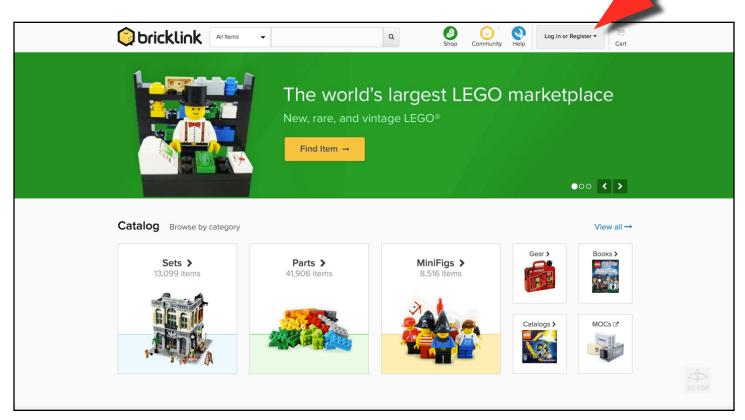
How to Use the XML Parts List Code with Oricklink.com*

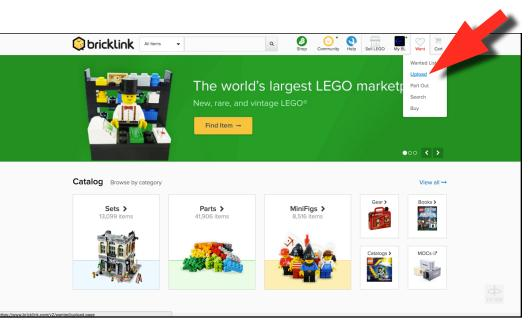


Note: In order to generate a parts list and shop for LEGO elements using BrickLink.com, you will need to register for a free BrickLink account. Once you have registered, log into 'My BrickLink' ('My BL').

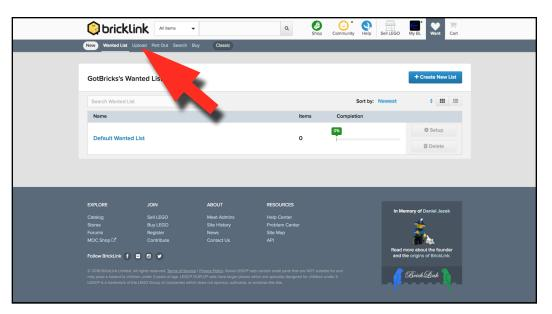
*Please note that the BrickLink logo and type treatment are copyrights owned by BrickLink Limited and are used without permission in this document.

Navigate to the Upload page from:

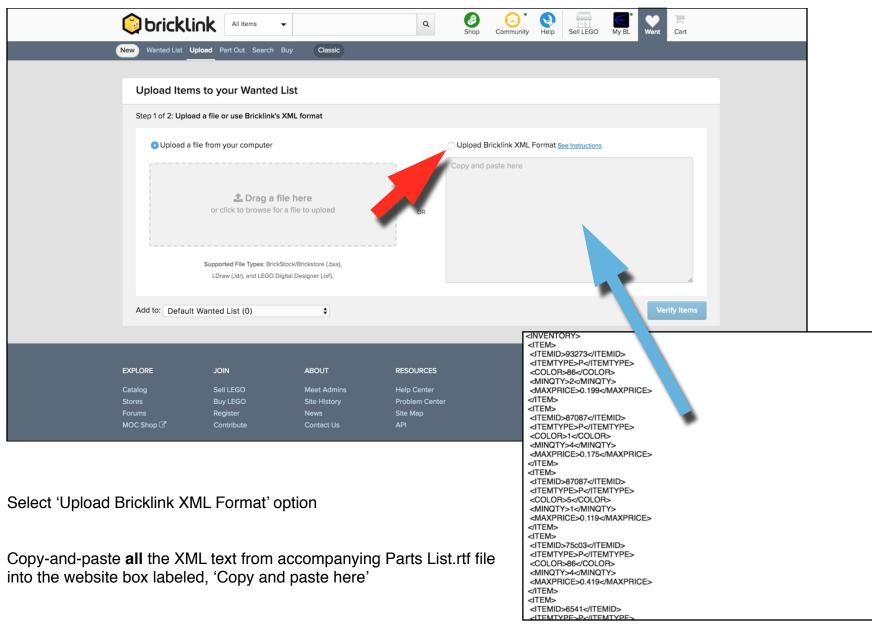
The BrickLink homepage:
Hover over Want, then select Upload.



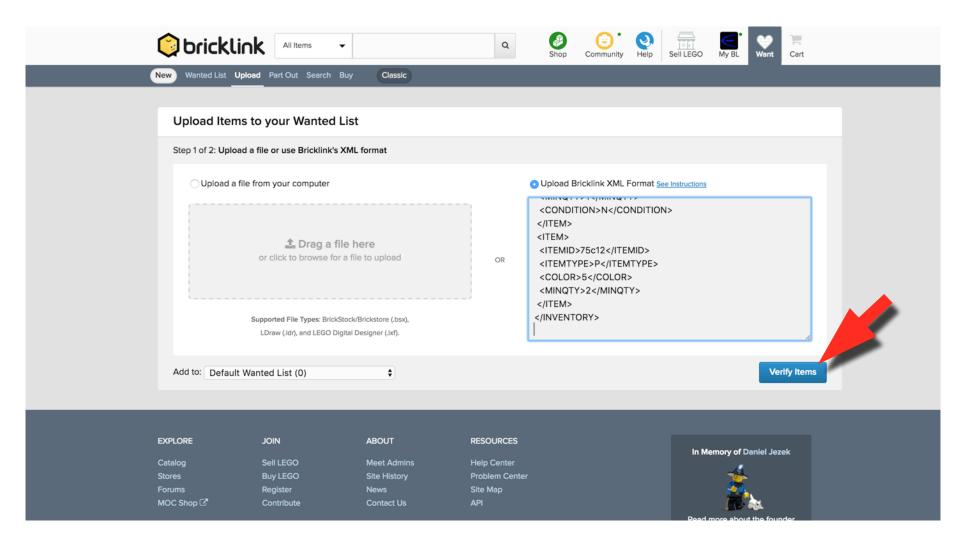
OR



 The Wanted List main page: Select the Upload tab under the BrickLink main logo.



"Parts List.rtf" file

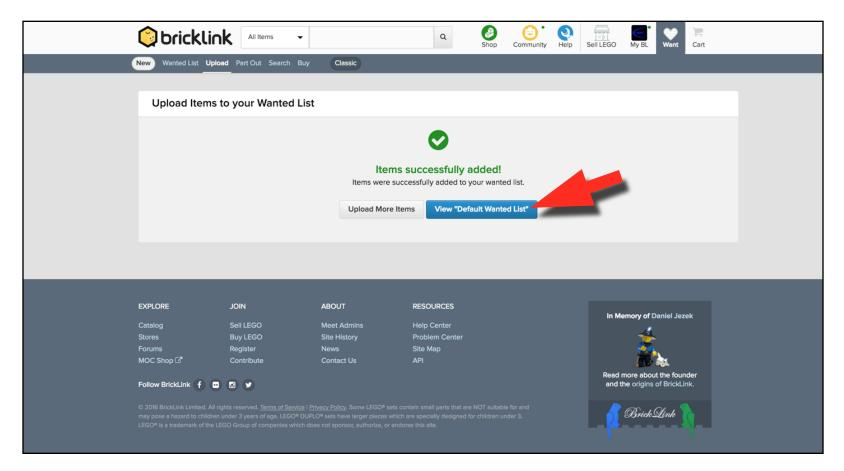


Click 'Verify Items' to convert the pasted XML code into a detailed parts list.

		Q	Shop	Community	O Se	I LEGO	My BL	Want	Cart
New Wanted List Upload Part Out Search Buy Classic									
Upload Items to your Wanted List									
Step 2 of 2: Verify and add items to your Wanted List.									
Adding 73 Unique Items to 'Default Wanted List'.									
Image Description	Condition	Max Price		Quantity	Remarks		Nc	otify	Exclude
Tile 1 x 4 2431 Red		US \$0.128		3			,	ĸ	0
Tile 1 x 4				<u>^</u>				~	

**************************************		Ν	lew US \$0.275	1 -	% 🗆	
					Add to Wanted List	
_	_	_	_	_		
EXPLORE	JOIN	ABOUT	RESOURCES		In Memory of Daniel Jezek	
Catalog	Sell LEGO	Meet Admins	Help Center		In Menory of Daniel Jezek	
Stores	Buy LEGO	Site History	Problem Center			
Forums	Register	News	Site Map		×.	
MOC Shop 🖓	Contribute	Contact Us	API			
Follow BrickLink f					Read more about the founder and the origins of BrickLink.	
				SrickLink		

Scroll down to the bottom of the preview page and click 'Add to Wanted List' to confirm the parts list.



Congratulations! Your detailed parts list is all done and ready for viewing. Go back to your main Wanted List page to start shopping for LEGO parts.

Note: This simple guide shows you how to set up your default wanted list; feel free to upload XML code to other customized lists that you can organize as desired.

Oricklir	All Items	•		Q Shop		Help Sell LEGO	My BL Want Cart
New Wanted List Upl	oad Part Out Search	Buy Classic					
Default Want	ed List			☑ Edit	O Add Item	C Apply Order	Setup Buy
73 unique items / 198 it	tems total				0%		
Search Wanted List		1 of 3	Go ⊀	>	Sort	by: Item Name	🕈 Order: Up 🗘
1 selected	Move 🖒 Copy	Apply: Color	Condition	Price Quantity	Remark	Ŵ	Quick Shop 🗗
lmage	Description		Condition	Max Price	Quantity	Remarks	Notify
	Bar 1L with Clip Me 48729 Black	chanical Claw	-	US \$0.10	Want: 2 Have: -		¥4
 •	Bar Holder with Cli 11090 Black	þ	-	US \$0.173	Want: 2 Have: -	-	۶.
•	Brick 1 x 1 3005 Black		-	US \$0.086	Want: 1 Have: -	-	<i>%</i>
	Brick 1 x 1 3005 Tan		-	US \$0.077	Want: 2 Have: -	-	Y.

Here, you can see all the parts you need for the model you're building and begin to shop for the elements you're missing.

To shop for specific parts on the list, select the checkbox next to each specific part and then click 'Quick Shop'

Note: Be sure that each part has the *K* (Do Not Notify) symbol next to it so that your inbox is not flooded with emails regarding parts availability.

The XML code was compiled with BrickStock, a LEGO-dedicated inventory management program that was developed by Patrick Brans and is free to download at brickstock.patrickbrans.com.

BrickStock is open-source and available for both Mac and PC.

Questions regarding any of this document?

Please contact me at ce.brickreplicas@gmail.com.

I hope you enjoy finding the right parts for your model!

~ Cole Edmonson



Ċ